

To encourage service coordination and improve data quality, the Collaborative rolled out a digital shelter bed reservation system across fifteen agencies to collect data at the **point of work**.

The following data is generated by Outreach Grid.

The Collaborative Network

15 Participating Agencies

- 11 cities
- 4 homeless services providers



339
shelter beds
online

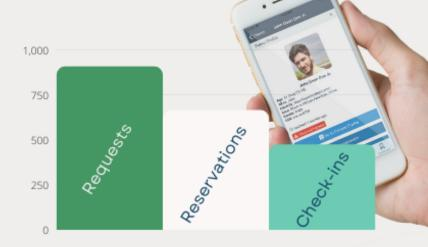
10m

Less than 10 minutes response time

For service agencies to get a shelter bed reservation for clients

Shelter Bed Digital Reservations

The Collaborative implemented digital shelter bed reservations across three navigation centers, beginning **April 2020**.



More than 900 requests to date

About 900 beds requested, 660 reservations confirmed, and 475 clients checked-in. All reservations are linked to unique client records.

Outcomes



- Place not meant for habitation (73%)
- Subsidized living situation (10.3%)
- Friends & family (6.6%)
- Medical facility (2.8%)
- Jail, prison, or juvenile detention (2.8%)
- Non-subsidized living situation (2.8%)
- Transitional housing (1.6%)

Outcome results are tracked per stay.

Data set excludes stays where an exit interview was not conducted.

Median Client Stay

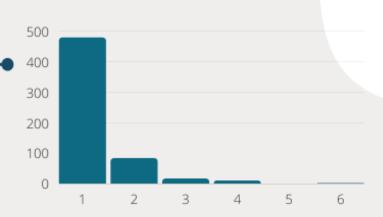


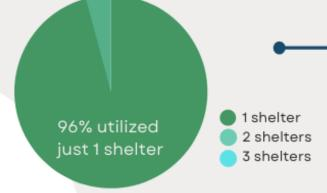




Service Usage

Most clients (86%) stay once at a navigation center. The **highest utilizers** (staying more than six times) comprise 1.7% of all clients.





Network Usage

96% of clients utilized only one navigation center. 4% of clients utilized two. None utilized all three.

Updated Oct. 12, 2021





